


US Rowing Membership Information

Dear Athletes and Parents,

In preparation for competition, families are responsible for ensuring that their athlete has an updated US Rowing membership (Basic level or higher) and has signed the US Rowing online waiver.

All membership activities are completed through US Rowing's <u>Membership Portal</u>. Athletes and parents should use the "*Individuals*" section of the portal (see below):

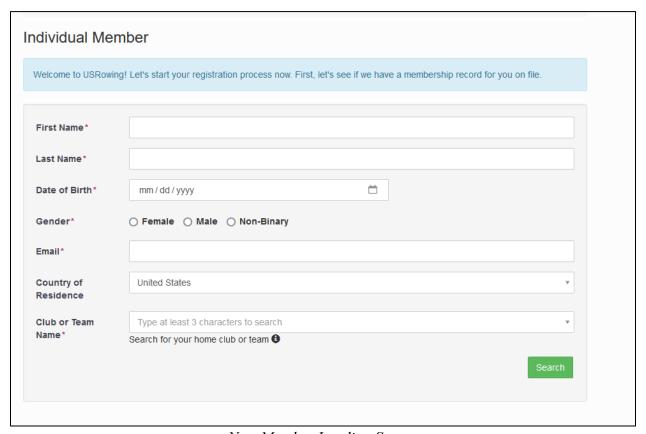


US Rowing Membership Portal Landing Page https://membership.usrowing.org/



US Rowing Membership and Waiver - New US Rowing Members

If this is your first US Rowing membership, click on "Join" to access the form to create a new account and set a password. See below:




New Member Landing Screen

- Our club/team name is "Bedford Crew Club".
- When prompted to add the Club Code, enter **QPBGP** which will add you to the Bedford Crew club roster. You must add this information for your athlete to appear on the Bedford US Rowing roster.
- Sign your waiver (required) and pay the annual membership fee (Basic level or higher).
- Once your US Rowing membership number has been issued, please email your US Rowing membership number (along with the name of your athlete) to bedfordcrewnh@gmail.com for our records.



US Rowing Membership and Waiver - Existing US Rowing Members

• Access your membership profile by clicking "Log In" under the "Individuals" section



US Rowing Membership Portal Landing Page https://membership.usrowing.org/

- If you have forgotten your member number, search for it using "<u>Find My Member</u>".
- Once logged in to your membership profile, sign your waiver (required) and pay the annual membership fee if your membership needs to be renewed.
- If your membership and waiver are valid through the **end** of the season, no action is necessary.

For assistance, please contact members@usrowing.org or (609) 751-0700.